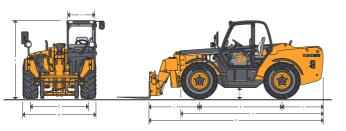
MAX. PAYLOAD: 3.5 tonnes (7716lb) MAX. LIFT HEIGHT: 12.3 metres (40ft 4in) and 13.8 metres (45ft 3in)

#### STATIC DIMENSIONS-535-125 HiViz



#### STATIC DIMENSIONS-535-125 HiViz Machine model 535-125 HiViz m (ft-in) A Overall height 2.59 (8-6) B Overall width (over tyres)\* 2.35 (7-9) C Inside width of cab D Front track 0.94 (3-1) 1.90 (6-3) E Wheelbase 2.75 (9-0) F Overall length to front tyres G Overall length to front carriage 4,74 (15-7) 5.80 (19-0) H Ground dearance 0.40 (1-4) J Front wheel centre to carriage K Rear wheel centre to rear face 1.68 (5-6) 1.37 (4-6) Overall width with stabilisers fully deployed 2.57 (8-5) Outside turn radius (over tyres) 3.75 (12-4) Carriage roll back angle @ ground level 37.0 degrees Carriage dump angle @ boom fully raised degrees 12.5 9720 (21429) Weight kg (lb) 15.5/80-24 Tyres

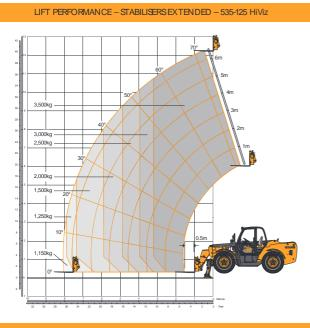
\*Dependant upon tyre specified.



STATIC DIMENSIONS-535-140 HiViz

Ма	ichine model		535-140 HiViz
			m (ft-in)
А	Overall height		2.59 (8-6)
В	Overall width (over tyres)*		2.35 (7-9)
С	Inside width of cab		0.94 (3-1)
D	Front track		1.90 (6-3)
Е	Wheelbase		2.75 (9-0)
F	Overall length to front tyres		4.74 (15-7)
G	Overall length to front carriage		6.23 (20-5)
н	Ground dearance		0.40 (1-4)
J	Front wheel centre to carriage		2.11 (6-11)
Κ	Rear wheel centre to rear face		1.37 (4-6)
	Overall width with stabilisers fully deployed		2.57 (8-5)
	Outside turn radius (over tyres)		3.75 (12-4)
	Bucket roll back angle @ ground level	degrees	37
	Bucket dump angle @ boom fully raised	degrees	12.5
	Weight	kg (lb)	10880 (23986
	Tyres		15.5/80-24

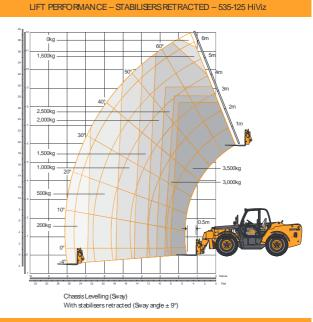
# JCB



# LIFT PERFORMANCE - STABILISERS EXTENDED - 535-125 HiViz

Aaximum lift capacity	kg (lb)	3500 (7716)
ift capacity to full height	kg (lb)	3500 (7716)
ift capacity at full reach	kg (lb)	1150 (2535)
ift height	m (ft-in)	12.28 (40-3)
Reach at maximum lift height	m (ft-in)	0.46 (1-6)
Maximum forward reach	m (ft-in)	8.06 (26-5)
Reach with 1 tonne load	m (ft-in)	8.06 (26-5)
Placing Height	m (ft-in)	11.75 (38-7)

# LOADALL | 535-125/535-140 HiViz

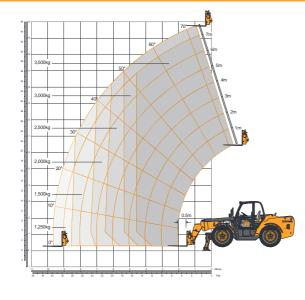


# LIFT PERFORMANCE - STABILISERS RETRACTED - 535-125 HiViz

Maximum lift capacity	kg (lb)	3500 (7716)
Lift capacity to full height	kg (lb)	1500 (3307)
Lift capacity at full reach	kg (lb)	200 (441)
Lift height	m (ft-in)	12.07 (39-7)
Reach at maximum lift height	m (ft-in)	1.36 (4-6)
Maximum for ward reach	m (ft-in)	8.10 (26-7)
Reach with 1 tonne load	m (ft-in)	5.31 (17-5)
Placing Height	m (ft-in)	11.43 (37-5)

ity

# LIFT PERFORMANCE - STABILISERS RETRACTED - 535-140 HiViz



LIFT PERFORMANCE - STABILISERS EX TENDED - 535-140 HiViz

kg (lb)

kg (lb)

kg (lb)

m (ft-in)

m (ft-in)

m (ft-in)

m (ft-in)

m (ft-in)

3500 (7716)

3000 (6614)

1250 (2756)

13.78 (45-2)


0.93 (3-0)

9.60 (31-6)

9.60 (31-6)

13.30 (43-8)

LIFT PERFORMANCE - STABILISERS EX TENDED - 535-140 HiViz



### LIFT PERFORMANCE - STABILISERS RETRACTED - 535-140 HiViz

kg (lb)	3500 (7716)
kg (lb)	1500 (3307)
kg (lb)	200 (441)
m (ft-in)	13.47 (44-2)
m (ft-in)	1.94 (6-4)
m (ft-in)	9.70 (31-10)
m (ft-in)	6.61 (21-8)
m (ft-in)	13.02 (42-9)
	kg (b) kg (b) m (ft-in) m (ft-in) m (ft-in) m (ft-in)

Complies with stability test EN 1459 Annex B.

# JCB

With Stabilisers Extended Maximum lift capacity

Lift capacity to full height

Lift capacity at full reach

Reach at maximum lift height

Complies with stability test EN 1459 Annex B.

Maximum for ward reach

Reach with 1 tonne load

Lift height

Placing Height

#### ENGINE

Latest technology and advanced design provides low fuel consumption, reduced noise, high torque and power output, total reliability and minimal maintenance. Two-stage, dry type air filter with primary and safety elements. Territory dependent.

		Standard	Standard	Option	Option
Engine standard		Stage II	Stage III	Stage II	Stage III
Manufacturer		JCB	JCB	JCB	JCB
Displacement	ltr (in3)	4.4 (269)	4.4 (269)	4.4 (269)	4.4 (269)
No. of cylinders		4	4	4	4
Bore size	mm (in)	103 (4.05)	103 (4.05)	103 (4.05)	103 (4.05)
Stroke	mm (in)	132 (5.0)	132 (5.0)	132 (5.0)	132 (5.0)
Aspiration		Naturally aspirated	Turbo	Turbo	Turbocharged Cooled
Power rating					
Power @ 2200rpm	kW (HP)	63 (85)	63 (85)	74.2 (100)	74.2 (100)
Torque rating					
Torque @ 1200rpm	Nm (lbf ft)	320 (236)	362 (267)	-	-
Torque @ 1300rpm	Nm (lbf ft)	-	-	425 (313)	440 (324)

#### TRANSMISSION

JCB Powershift transmission incorporating torque converter, bevel box and a 4-speed Powershift gearbox in one resiliently A combined steering column mounted switch incorporating directional control and 4 forward and 4 reverse Powershift gears.

Travel speed 29kph (18mph). Optional 33kph (20mph) transmission. Front- and rear drive axles: JCB epicyclic hub reduction drive/steer axles with Max-Trac torque proportioning differentials. Permanent 4 wheel drive.

# LOADALL | 535-125/535-140 HiViz

# BRAKES

Service brakes. Servo assisted, hydraulically activated, self-adjusting, oil-immersed multi-disc type on front and rear axle. Parking brake: Hand-operated disc brake on output of gearbox.

#### BOOM AND CARRIAGE

Boom is manufactured from high tensile steel.

Low-maintenance, her dwearing pads. JCB Q-fit self-leveling carriage with lever-operated pin looking accepts pallet forks and a wide range of attachments. One boom end auxiliary hydraulic service fitted as standard.

# SAFETY CHECK VALVES

Fitted to carriage tilt, telescopic and boom lift rams.

SERVICE CAPACITIES				
Fuel tank	litres (UK gal)	146 (32.1)		
Hydraulic tank	litres (UK gal)	127 (27.9)		
Coolant	litres (UK gal)	23 (5.1)		

Bucket crowd

Reverse alarm

HYDRAULICS				
Gear pump with suction strainer and filter.			1	
		535-125 HiViz	535-140 HiViz	
Operating system pressure	bar (psi)	260 (3770)	260 (3770)	
Pump flow	ltrs/min	110	110	
Hydraulic Cycle Times		Seconds	Seconds	
Boom raise		10.4	13.5	
Boom lower		8.1	11.0	
Extend		15.7	15.6	
Retract		12.8	14.4	
Bucket dump		1.8	1.7	

ELECTRICS

12 v negative earth. 95 AH battery. 95 amp alternator. Full road lighting. Reversing light. Direction indicators. Hazard warning.

2.3

2.0

Quiet, safe and comfortable cab conforms to ROPSISD 3471 and FOPSISD 3449. Tinted gass all round. Laminated roof screen. Roof bars, front, rear and roof screen wash/wipe and heater/screen demister. Opening rear window. Audio-visual warning system for coolant temperature, engine oil pressure, air dearer, battery charge, transmission oil temperature and pressure, water in fuel. Hourmeter and road-speed indicator. Engine temperature, luel gauge, dock and indinometer. Mechanical joyatisk, direct-acting hydraulic control levers. Adjustable steer column with stafk bar Powershift change and forward

Mechanical joystick, direct-acting hydraulic control levers. Adjustable steer column with stalk bar Howershitt change and forwar reverse shuttle. Throttle and brake pedal. Adjustable deluxe seat with adjacent park brake fitted.

Automatic, eye-level, audio-visuel load moment indicator warning system receiving a signal from a load sensor on the rear axle. This system continuously monitors the machine's forward stability and leaves the operator in control at all times. Optional indicator lamp to show when the stabilisers are on firm ground – Sandard in EU territories.

Safety canopy as above but with side glass only (screen wiper and heater/screen demister not applicable)

#### STEERING

Hydrostatic power steering with power track rods on both axles.

Three steer mode options front-wheel steer, all-wheel steer, orab steer. All operated from in the cab by a selection lever (Autosteer optional).

#### OPTIONS AND ACCESSORIES

Options Front and rear working lights, rotating flashing beacon, fire extinguisher, traction and industrial tyres, electrical 2/4WD select, windscreen and roof guard, air suspension seat, deluxe cab trim, roof and front screen blind, radio kit, air conditioning, dear view carriage, sideshift, roof moulding reversing fan. Attachments: Contact your local dealer for details of the comprehensive range.

\*Adaptive Load Control for EU territiories conforms to EN 15000.

JCB

LOADALL | 535-125/535-140 HiViz

# A GLOBAL COMMITMENT TO QUALITY

JCB's total commitment to its products and customers has helped it grow from a one-man business into Britain's largest privately owned manufacturer of backhoe loaders, crawler excavators, wheeled excavators, telescopic handlers, wheeled loaders, dump trucks, rough terrain fork lifts, industrial fork lifts, mini/midi excavators, skid steer loaders, tractors and compaction equipment.

By making constant and massive investments in the latest production technology, the JCB factories have become some of the most advanced in the world.

By leading the field in innovative research and design, extensive testing and stringent quality control, JCB machines have become renowned all over the world for performance, value and reliability.

And with a global sales and service network of more than 650 dealers and agents, we aim to deliver the best customer support in the industry.

Through setting the standards by which others are judged, JCB has become one of the world's most impressive success stories.





JCB Sales Limited, Rocester, Staffordshire ST14 5JP. Tel: 01889 590312. Fax: 01889 590588. Web: http://www.jcb.com JCB reserves the right to charge specifications without notice. Illustrations shown may include optional equipment and accessories. The JCB logp is a registered trademark of J C Bamford Excavelors Ltd.